
Glass Inspect



Float Glass Inspection and Measurement for Highest Quality and Optimized Yields





The Number 1 in Glass Inspection

Glass Inspect

YOUR ADVANTAGE - OUR TECHNOLOGY

Optimal production yield through supreme inspection capabilities:

Cameras

 Detects defects twice and ensures higher accuracy for low-contrast defects (Dual Line, 12-bit camera = 16 x higher resolution than conventional 8-bit cameras)

Illumination

- 10x more light than conventional systems through Dr. Schenk SLT technology
- Water cooling ensures failsafe operation at maximum LED brightness and all factory temperatures
- Highest detection performance for clear and tinted glass of extremely low transmission grade

MIDA

 Powerful and accurate defect detection with MIDA (Multiple Image Defect Analysis)

Scalable

- Ideal for typical applications with dedicated core channel or dedicated optical channel (*Essential*)
- Combining both systems for cutting-edge requirements (PRO)

Smart Cameras and SLT Illumination

To be better than the competition, one needs a technological advantage - which is provided by Dr. Schenk's SLT illumination and the 12-bit Smart Camera. SLT uses ultra-bright, long-term stable LEDs. In combination with the outstanding accuracy of the Smart Cameras, this results in a significant increase in detection, superior transmission grades, and the ability to multiplex between different optical channels (MIDA) and provides brilliant detection and classification.


Versatile Defect Detection













Dr. Schenk offers the right inspection setup for all types of float glass defects



Complete MIDA solution

Dr. Schenk's MIDA (Multiple Image Defect Analysis) technology allows unique defect detection for the requirements of float glass production. During a single scan pass, multiple images are generated for comprehensive defect analysis. By switching between different camera channels and illuminations, multiple images of a defect can be taken, analysed and finally classified with a much higher grade of accuracy than systems with a single defect image can.



The No. 1 in Glass Inspection





The GlassInspect Essential package is optimally suited for the detection and classification of all relevant glass defects like for example bubbles, knots, reams and more. GlassInspect Essential offers the following features:

- High-resolution gray images for exact physical representation of
- Supreme inspection capabilities for glass transmission grades as low as 10%
- Optional Reflection channel for tin detection and for precise defect depth recognition (top, bottom and inside the glass)





Top and bottom tin defects



Core channel



Two Versions

One version of GlassInspect Essential offers a dedicated core channel as its main feature:

- Best measurement and analysis of size, contrast and shape of glass defects
- · Innovative detection of ream knots

The second version of GlassInspect Essential offers a dedicated optical channel as its main feature:

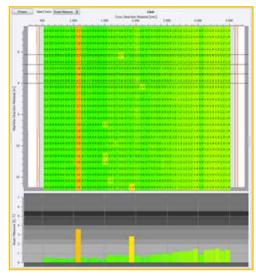
- Exact measurement of mdpt values for reams and drawlines, as well as "Zebra-Test" and the projection method integrated in software
- Detection of distortions and refraction defects like reams and ream knots

GlassInspect PRO

Reams and Refractions

GlassInspect PRO is the only solution for float glass inspection that offers the combined advanced detection of both Essential versions for an allround solution for all types of float glass.

With twice the number of high-speed and highresolution cameras, combined with dedicated LED light sources with SLT technology performing at the highest light intensity available on the market, Dr. Schenk GlassInspect PRO offers an unreached and unrivaled quality level for automated optical inspection (AOI) systems.



Optical refraction measurement shows large-scale ream in Material Map









Dr. Schenk's production site

Dr. Schenk GmbH, established in 1985, is an innovative hightech company based near Munich, Germany. Dr. Schenk develops, produces and markets optical inspection and measurement solutions for automated quality assurance and production process monitoring. This includes high-quality, customizable handling solutions. Our products are a key success factor in the making and converting of many materials, e.g. plastics, textile materials, nonwovens, paper, metal, or glass, for a multitude of markets like display glass, automotive, packaging, medical, renewable energy, and many more.

Throughout the world more than 300 Dr. Schenk' employees continue to set new standards for the inspection of surfaces. Over 12,000 m² of modern, cleanroom-capable production and testing facilities are available to research, development and production to apply cutting-edge optics and electronics to customer applications.

Dr. Schenk offers extensive from-lab-to-fab knowledge. Customers benefit from our expertise in the translation of lab applications to large scale productions. Our sophisticated handling solutions complete the one-stop-shopping experience.

The company's objective is complete customer satisfaction. This is achieved through innovative and practical solutions that can be implemented into new and existing production lines. Local sales and service facilities around the world ensure fast support, technical service, training and consulting at any phase of a project.

From modular standard units to highly customized systems – Dr. Schenk's solutions have precision in focus!

For more information and contact details: **www.drschenk.com**

Germany

Phone: +49-89-85695-0 Fax: +49-89-85695-200

USA

Phone: +1-651-730-4090 Fax: +1-651-730-1955

Korea

Phone: +82-2-527-1633 Fax: +82-2-527-1635

Taiwan

Phone: +886-2-2920-7899 Fax: +886-2-2920-8198

Hong Kong

Phone: +852-2425-1860 Fax: +852-2425-6775

China-Beijing

Phone: +86-10-6503-2159 Fax: +86-10-6503-2161

China-Shanghai

Phone: +86-21-6163-3548 Fax: +86-21-6163-3549

For further regional sales & service representatives please refer to www.drschenk.com

Dr. Schenk GmbH Industriemesstechnik

Einsteinstrasse 37 (Martinsried) 82152 Planegg Germany

